

C520
Power COOL-Pack
Bottom Intake

PRELIMINARY DRAWING ONLY

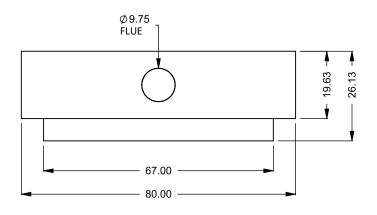
| EXAMPLE CONFIGURATION  | UNLESS OTHERWISE SPECIFIED                                | DATE       |
|--|---|------------|
| MONTIGO COMMERCIAL FIREPLACES ARE CUSTOM<br>BUILT FOR EACH PROJECT. THIS DRAWING IS FOR<br>REFERENCE ONLY. | DIMENSIONS ARE IN INCHES<br>TOLERANCES: FRACTIONAL ± 1/8" | 15/10/2020 |

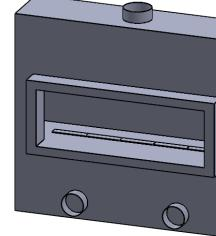
69.50 REF

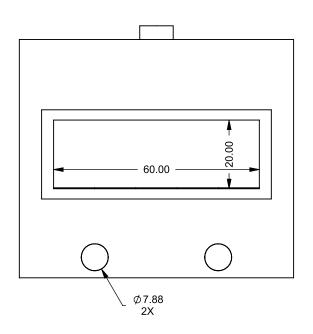
the art of fireplaces

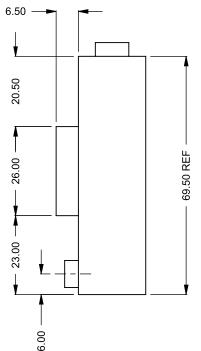
www.montigo.com

FLUE AND AIR INTAKE SIZES ARE SUBJECT TO CHANGE









C520
Power COOL-Pack
Front Intake

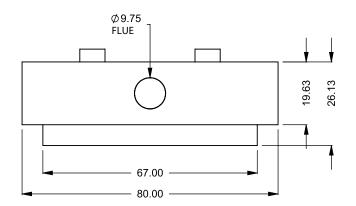
## PRELIMINARY DRAWING ONLY

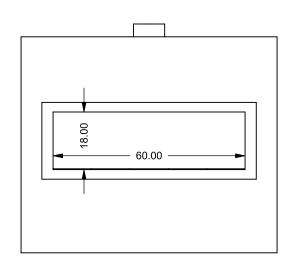
|   | EXAMPLE CONFIGURATION  | UNLESS OTHERWISE SPECIFIED                             | DATE       |  |
|---|--|--|------------|--|
| > | MONTIGO COMMERCIAL FIREPLACES ARE CUSTOM<br>BUILT FOR EACH PROJECT. THIS DRAWING IS FOR<br>REFERENCE ONLY. | DIMENSIONS ARE IN INCHES TOLERANCES: FRACTIONAL ± 1/8" | 15/10/2020 |  |

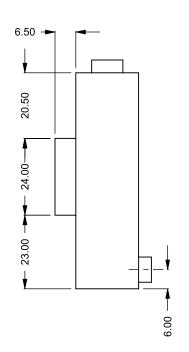
the art of fireplaces

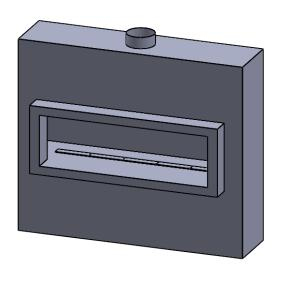
www.montigo.com

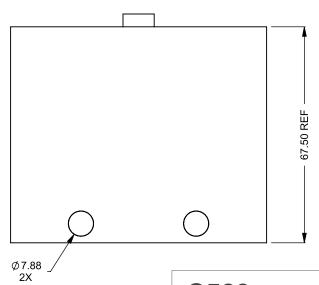
FLUE AND AIR INTAKE SIZES ARE SUBJECT TO CHANGE











C520
Power COOL-Pack
Rear Intake



| EXAMPLE CONFIGURATION                     | Ì |
|---|---|
| MONTIGO COMMERCIAL FIREPLACES ARE CLISTOM |   |

MONTIGO COMMERCIAL FIREPLACES ARE CUSTOM BUILT FOR EACH PROJECT. THIS DRAWING IS FOR REFERENCE ONLY.

FLUE AND AIR INTAKE SIZES ARE SUBJECT TO CHANGE DEPENDING ON VENT RUN.

## UNLESS OTHERWISE SPECIFIED

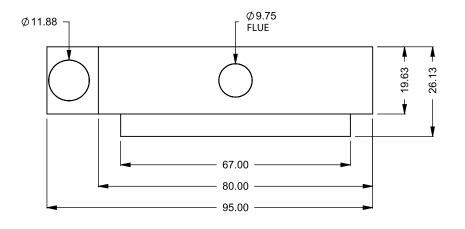
DIMENSIONS ARE IN INCHES TOLERANCES: FRACTIONAL  $\pm$  1/8"

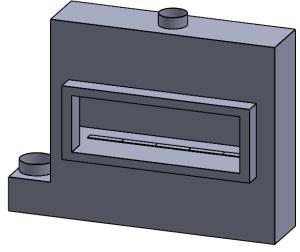
## DATE

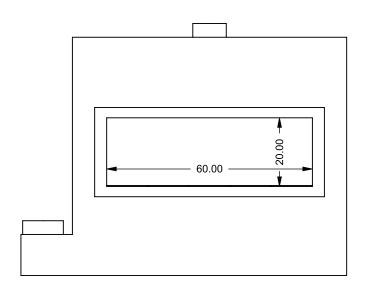
15/10/2020

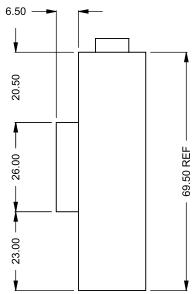


www.montigo.com









C520
Power COOL-Pack
One Side Left Intake

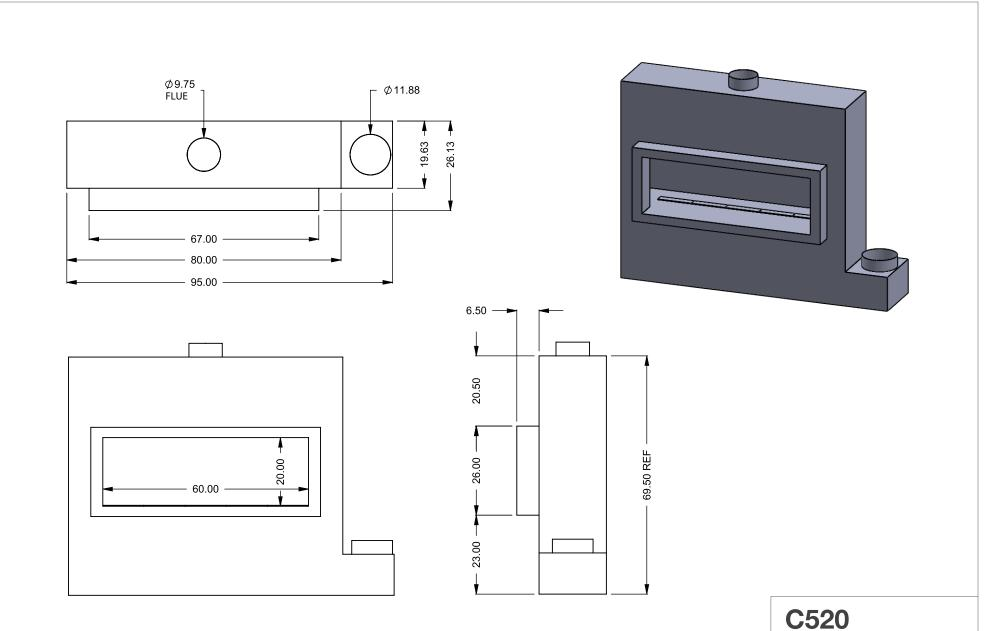
## PRELIMINARY DRAWING ONLY

| EXAMPLE CONFIGURATION  | UNLESS OTHERWISE SPECIFIED                             | DATE       |
|--|--|------------|
| MONTIGO COMMERCIAL FIREPLACES ARE CUSTOM<br>BUILT FOR EACH PROJECT. THIS DRAWING IS FOR<br>REFERENCE ONLY. | DIMENSIONS ARE IN INCHES TOLERANCES: FRACTIONAL ± 1/8" | 15/10/2020 |

the art of fireplaces

www.montigo.com

FLUE AND AIR INTAKE SIZES ARE SUBJECT TO CHANGE



PRELIMINARY DRAWING ONLY

| EXAMPLE CONFIGURATION  | UNLESS OTHERWISE SPECIFIED                             | DATE       |
|--|--|------------|
| MONTIGO COMMERCIAL FIREPLACES ARE CUSTOM<br>BUILT FOR EACH PROJECT. THIS DRAWING IS FOR<br>REFERENCE ONLY. | DIMENSIONS ARE IN INCHES TOLERANCES: FRACTIONAL ± 1/8" | 15/10/2020 |

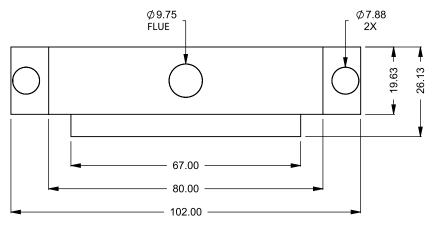
the art of fireplaces

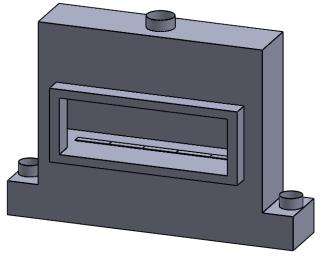
www.montigo.com

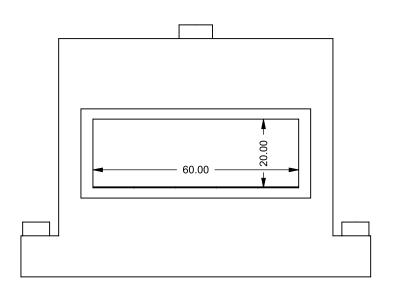
Power COOL-Pack

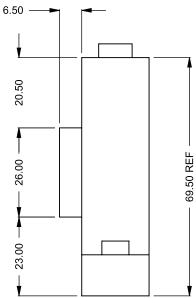
One Side Right Intake

FLUE AND AIR INTAKE SIZES ARE SUBJECT TO CHANGE









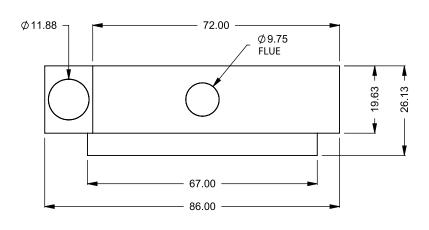
C520
Power COOL-Pack
Dual Side Intake

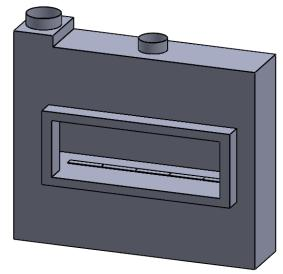
PRELIMINARY DRAWING ONLY

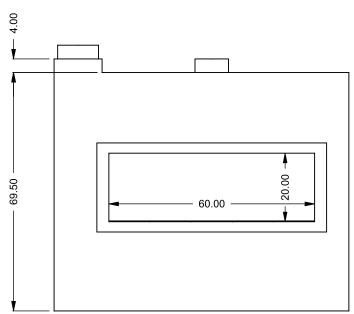
| EXAMPLE CONFIGURATION  | UNLESS OTHERWISE SPECIFIED                             | DATE       |
|--|--|------------|
| MONTIGO COMMERCIAL FIREPLACES ARE CUSTOM<br>BUILT FOR EACH PROJECT. THIS DRAWING IS FOR<br>REFERENCE ONLY. | DIMENSIONS ARE IN INCHES TOLERANCES: FRACTIONAL ± 1/8" | 15/10/2020 |

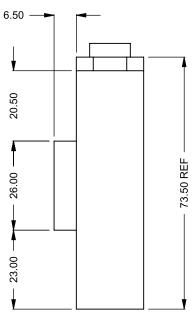
the art of fireplaces
www.montigo.com

FLUE AND AIR INTAKE SIZES ARE SUBJECT TO CHANGE









C520
Power COOL-Pack
Top One Side Left Intake

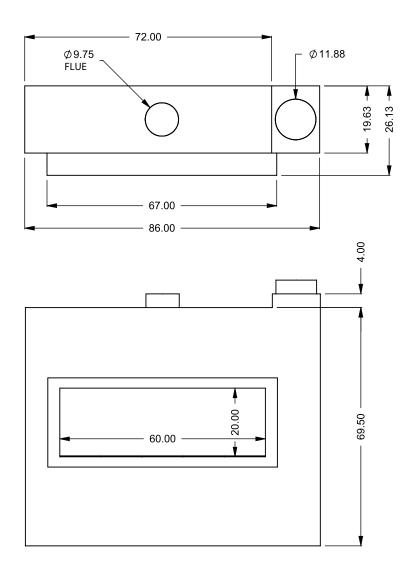
PRELIMINARY DRAWING ONLY

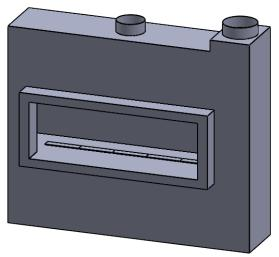
| EXAMPLE CONFIGURATION  | UNLESS OTHERWISE SPECIFIED                             | DATE       |
|--|--|------------|
| MONTIGO COMMERCIAL FIREPLACES ARE CUSTOM<br>BUILT FOR EACH PROJECT. THIS DRAWING IS FOR<br>REFERENCE ONLY. | DIMENSIONS ARE IN INCHES TOLERANCES: FRACTIONAL ± 1/8" | 15/10/2020 |

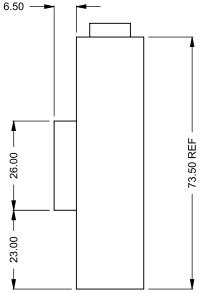
the art of fireplaces

www.montigo.com

FLUE AND AIR INTAKE SIZES ARE SUBJECT TO CHANGE







C520
Power COOL-Pack
Top One Side Right Intake

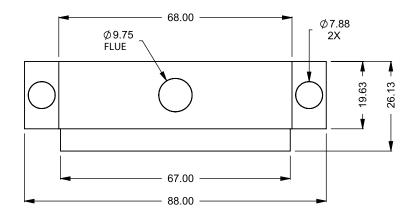
PRELIMINARY DRAWING ONLY

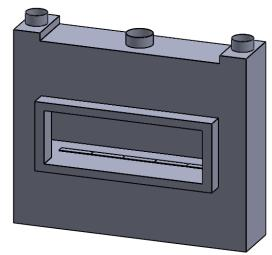
| EXAMPLE CONFIGURATION  | UNLESS OTHERWISE SPECIFIED                             | DATE       |
|--|--|------------|
| MONTIGO COMMERCIAL FIREPLACES ARE CUSTOM<br>BUILT FOR EACH PROJECT. THIS DRAWING IS FOR<br>REFERENCE ONLY. | DIMENSIONS ARE IN INCHES TOLERANCES: FRACTIONAL ± 1/8" | 15/10/2020 |

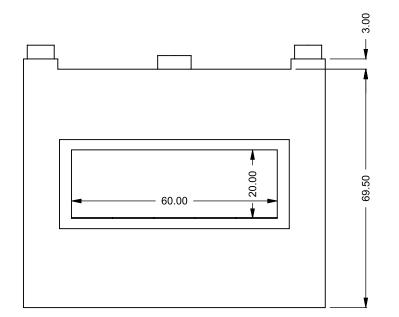
the art of fireplaces

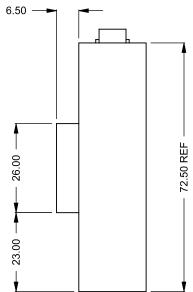
www.montigo.com

FLUE AND AIR INTAKE SIZES ARE SUBJECT TO CHANGE









C520
Power COOL-Pack
Top Dual Side Intake

PRELIMINARY DRAWING ONLY

| EXAMPLE CONFIGURATION  | UNLESS OTHERWISE SPECIFIED                             | DATE       |
|--|--|------------|
| MONTIGO COMMERCIAL FIREPLACES ARE CUSTOM BUILT FOR EACH PROJECT. THIS DRAWING IS FOR REFERENCE ONLY. | DIMENSIONS ARE IN INCHES TOLERANCES: FRACTIONAL ± 1/8" | 15/10/2020 |

the art of fireplaces

www.montigo.com

FLUE AND AIR INTAKE SIZES ARE SUBJECT TO CHANGE