

Power COOL-Pack

**Bottom Intake** 

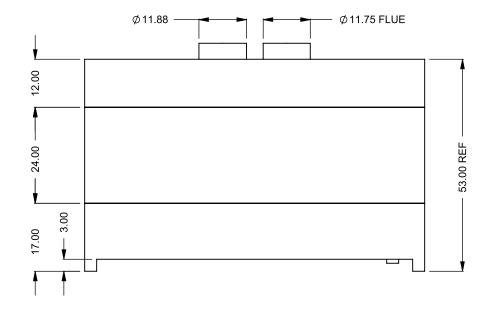


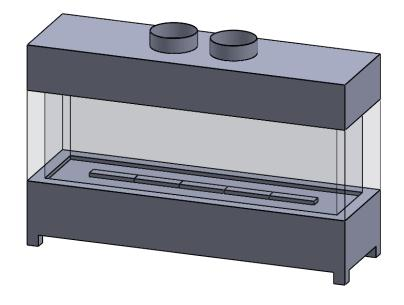
EXAMPLE CONFIGURATION	UNLESS OTHERWISE SPECIFIED	DATE
MONTIGO COMMERCIAL FIREPLACES ARE CUSTOM BUILT FOR EACH PROJECT. THIS DRAWING IS FOR REFERENCE ONLY.	DIMENSIONS ARE IN INCHES TOLERANCES: FRACTIONAL ± 1/8"	15/10/2020

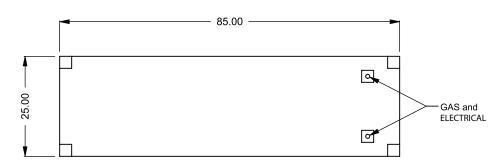
the art of fireplaces

www.montigo.com

FLUE AND AIR INTAKE SIZES ARE SUBJECT TO CHANGE







Power COOL-Pack

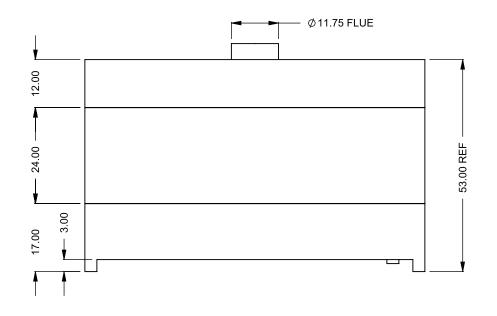
**Top Intake** 

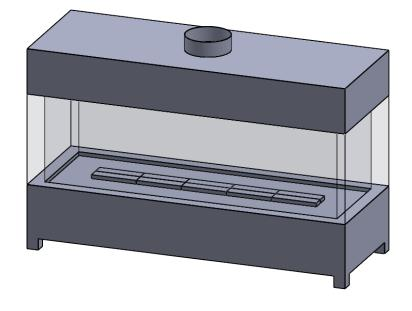



EXAMPLE CONFIGURATION	UNLESS OTHERWISE SPECIFIED	DATE
MONTIGO COMMERCIAL FIREPLACES ARE CUSTOM BUILT FOR EACH PROJECT. THIS DRAWING IS FOR REFERENCE ONLY.	DIMENSIONS ARE IN INCHES TOLERANCES: FRACTIONAL ± 1/8"	15/10/2020



FLUE AND AIR INTAKE SIZES ARE SUBJECT TO CHANGE







Power COOL-Pack

**Bottom Intake** 

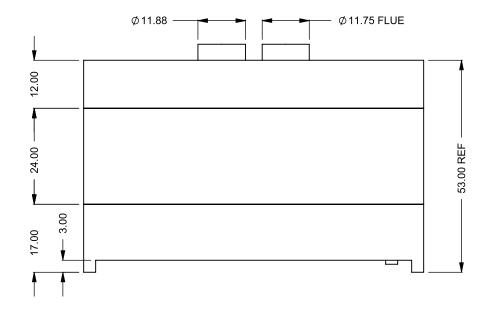


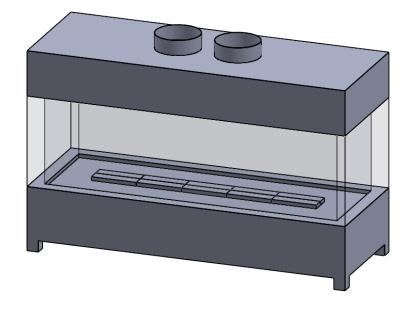
_			
	EXAMPLE CONFIGURATION	UNLESS OTHERWISE SPECIFIED	DATE
	MONTIGO COMMERCIAL FIREPLACES ARE CUSTOM BUILT FOR EACH PROJECT. THIS DRAWING IS FOR REFERENCE ONLY.	DIMENSIONS ARE IN INCHES TOLERANCES: FRACTIONAL ± 1/8"	15/10/2020


the art of fireplaces

www.montigo.com

FLUE AND AIR INTAKE SIZES ARE SUBJECT TO CHANGE







Power COOL-Pack

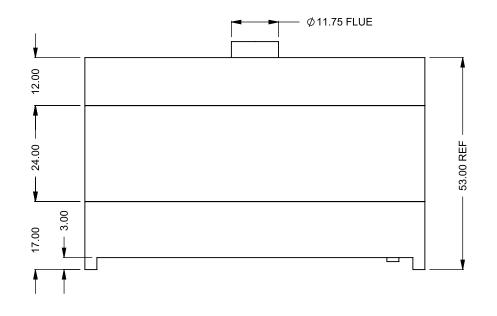
**Top Intake** 

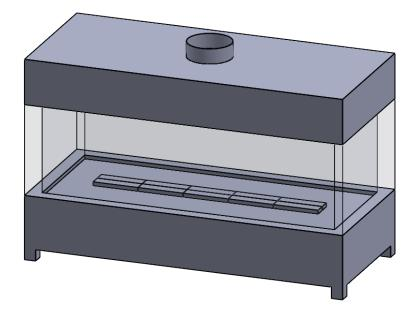



EXAMPLE CONFIGURATION	UNLESS OTHERWISE SPECIFIED	DATE
MONTIGO COMMERCIAL FIREPLACES ARE CUSTOM BUILT FOR EACH PROJECT. THIS DRAWING IS FOR REFERENCE ONLY.	DIMENSIONS ARE IN INCHES TOLERANCES: FRACTIONAL ± 1/8"	15/10/2020



FLUE AND AIR INTAKE SIZES ARE SUBJECT TO CHANGE







Power COOL-Pack

**Bottom Intake** 

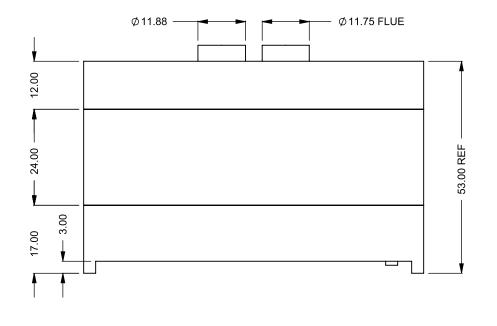


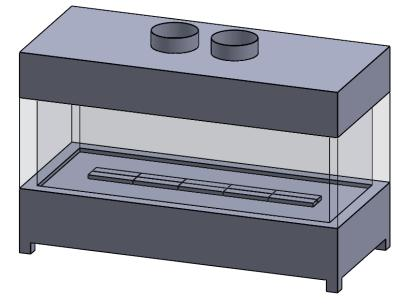
EXAMPLE CONFIGURATION	UNLESS OTHERWISE SPECIFIED	DATE
MONTIGO COMMERCIAL FIREPLACES ARE CUSTOM BUILT FOR EACH PROJECT. THIS DRAWING IS FOR REFERENCE ONLY.	DIMENSIONS ARE IN INCHES TOLERANCES: FRACTIONAL ± 1/8"	15/10/2020


the art of fireplaces

www.montigo.com

FLUE AND AIR INTAKE SIZES ARE SUBJECT TO CHANGE







Power COOL-Pack

**Top Intake** 



EXAMPLE CONFIGURATION	UNLESS OTHERWISE SPECIFIED	DATE
MONTIGO COMMERCIAL FIREPLACES ARE CUSTOM BUILT FOR EACH PROJECT. THIS DRAWING IS FOR REFERENCE ONLY.	DIMENSIONS ARE IN INCHES TOLERANCES: FRACTIONAL ± 1/8"	15/10/2020



FLUE AND AIR INTAKE SIZES ARE SUBJECT TO CHANGE